

## ASSEMBLY AND INSTRUCTION MANUAL MODEL 0919 THEKLA

© 2019 KURT BEIER & KATI QUINGER





Rotation function (360°) and individual back adjustment



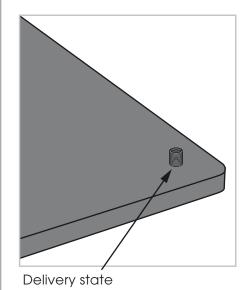
Filigree base frame, metal, powder-coated fine structure in black matt

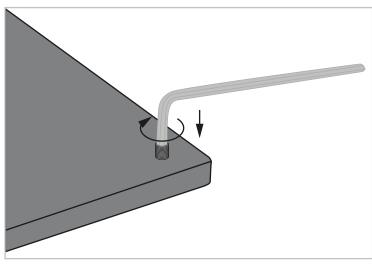


Quality outdoor solid wood in different wood variants

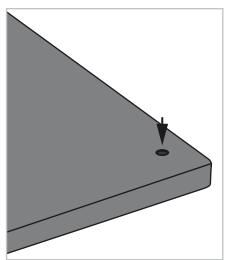


## Alignment of base plate:

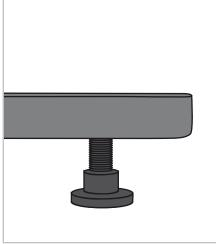




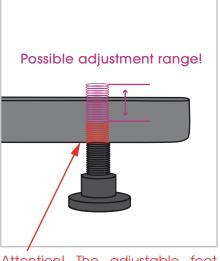
Screw in the adjustable foot flush-mounted from above with the supplied allen key.



Flush-mounted



Side view of base plate / adjustable foot

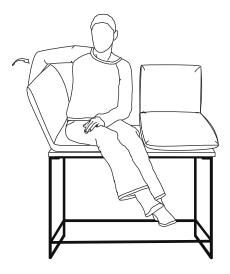


Attention! The adjustable foot must not unscrewed downwards!

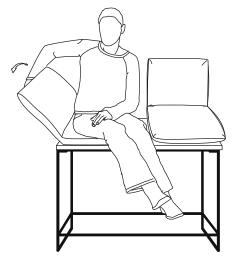
## Use of back function:

Adjustment of back slant:

1. To adjust the desired position grip the back from the outside and pull it carefully into your direction.



- 2. To obtain zero position pull the back carefully beyond the top position into your direction and fold down into zero position.
- 3. From zero position you can easily snap the back into desired position.



ATTENTION! DON'T SIT ON BACK!